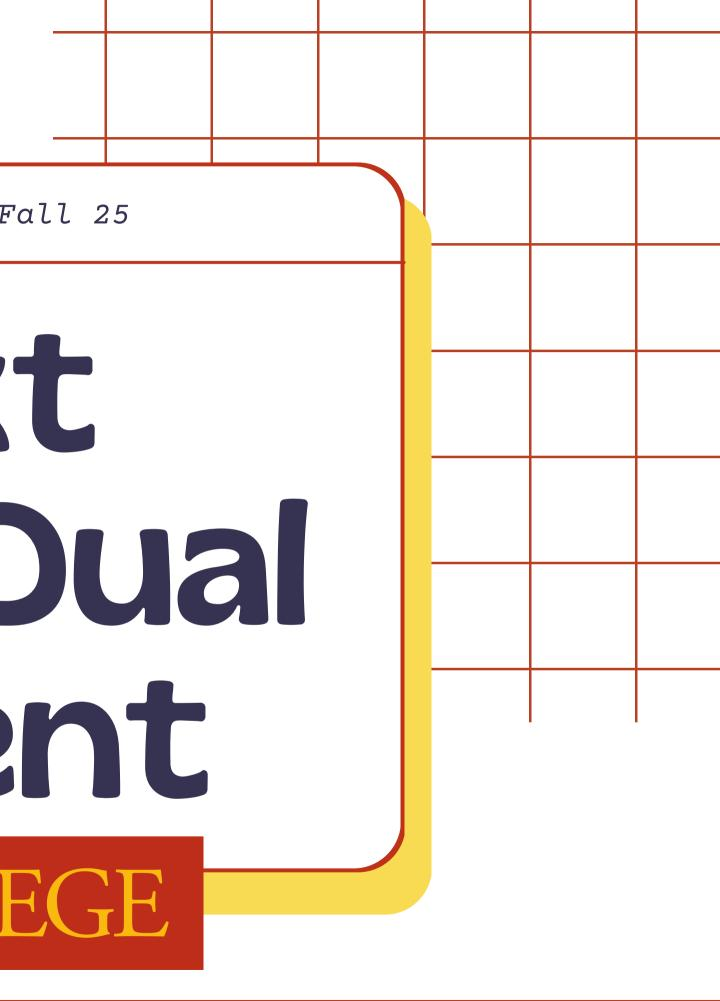


O O O Osceola County School for the Arts Fall 25

My Next Steps to Dual Enrolment VALENCIAOLLEGE

Page 01









Congratulations on your acceptance into the Valencia Dual Enrollment Program!

This document has the resources you need to use to assist you with your next steps to doing the following:

 $\bigcirc \bigcirc \bigcirc \bigcirc$

Important dates and deadlines

Step 1: Create your Atlas account

Step 2: <u>Completing your online</u> <u>orientation on Atlas</u>

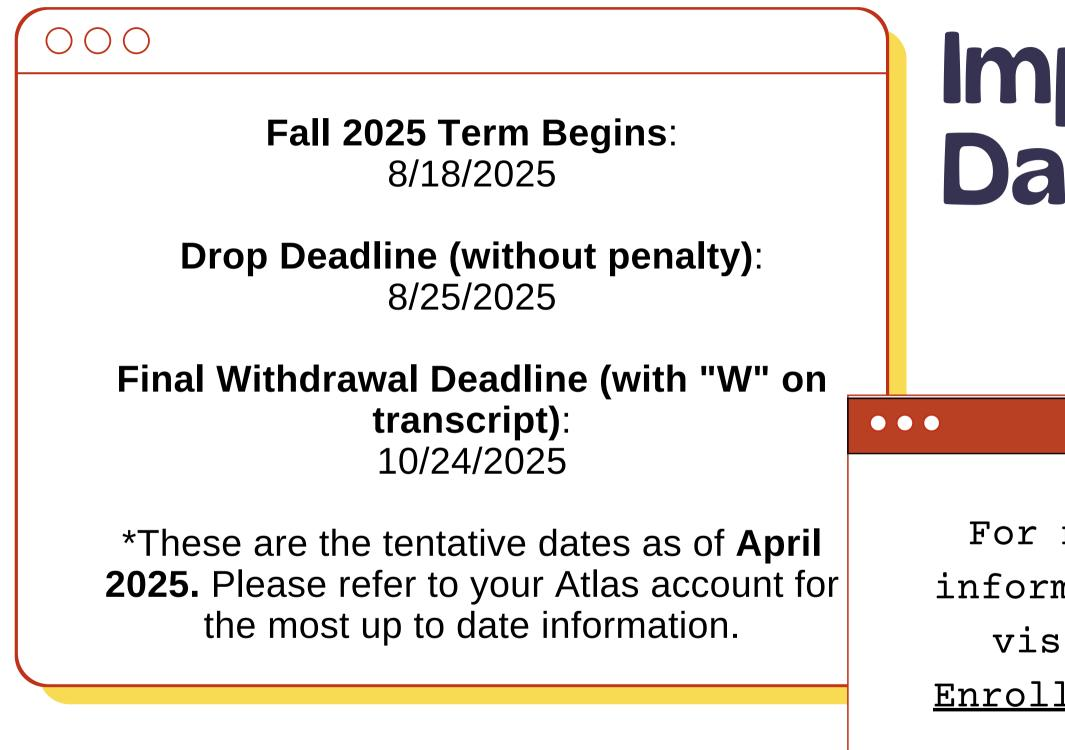
Step 3 & 4: <u>Class Registration and</u> <u>counselor approval</u>

Step 5: Picking Up Books

Information for 504/ESE students

Frequently Asked Questions and Contacts





Important Dates/Deadlines

For most updated information, please visit the <u>Dual</u> <u>Enrollment</u> website.





Steps

- Go to the Valencia Atlas website.
- Click on "Sign Up for an Account".
- Click the checkbox to accept the privacy conditions.
- Complete the requested information, using your VID#.
- Wait approximately five minutes before trying to log into your Atlas Account.

HINT: Valencia sent you an email with a direct link to the Atlas account creation page. Check your inbox! Olick Here +

<u>Valencia Atlas Account.</u>

Step 1: Creating your Atlas Account

<u>Click Here to log into your</u>





Steps

- 1. Log into your Atlas account.
- On the Atlas main page, click the New Student Orientation box on the left side of your Atlas account.
- 3. Click the link "Online" to register for an orientation.
- 4. Your New Student Orientation will be an online orientation.
- 5. Online Orientation takes approximately 30-45 minutes.

Step 2: Complete your online orientation

000

- You cannot register for your classes until you complete the orientation.
- It may take 48 hours after you complete your orientation for you to be able to register for classes.
- Check your inbox- Valencia sent you a direct link to the online orientation!

Tips:





<u>Click Here for a</u> <u>Video Tutorial!</u>

Step 3: Register for Classes

$\bigcirc \bigcirc$

- 1. Log into your Atlas account.
- 2. Click on the Courses tab.
- 3. Click on Registration (on the right).

- 6. Click Step 3.
- 7. Click Class Search.
- 8. Click Advanced Search.
- (example: SLS1122)
- 10. Click Search.

4. Click on Register for Courses; click Submit.

5. Choose which term you are registering for, then click Submit.

9. Choose a course- make sure you know your course code





Picking the Right Classes

$\begin{array}{c} 0 \\ 0 \\ 0 \\ 0 \\ \end{array}$

You can pick up to four courses. Four courses is considered full time, and full time students can choose to take just their art area classes at OCSA. If you take less than four at Valencia then you are considered part time and will need to take one or more classes at OCSA.

Click here for the List of Approved DE Classes!!

DE COURSE REGISTRATION CHECKLIST

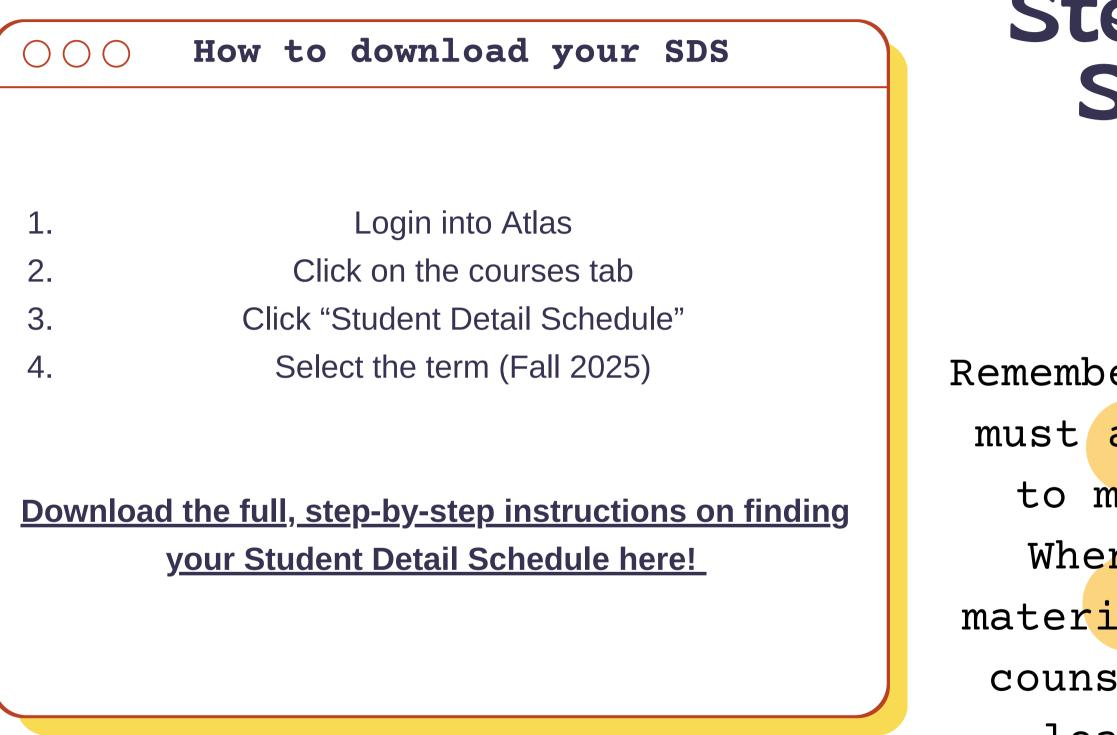
- Will this class satisfy a high school graduation requirement?
- Will your DE class give you a high school academic credit, or an elective credit? It is your responsibility to do your research!
- Does this class have the date range of January-May for Spring semester or August-December for Fall semester?
- Counselors will not approve any schedule with a Flex Class.

Is this class online, inperson, or real-time virtual? If it is an inperson/real-time virtual class, can I attend my classes on time?

Tip: If you are taking an inperson or real-time virtual class, consider taking a class in the afternoon after 1:30pm so it is less likely to conflict with your art area classes.







Step 4: Send your Student Detail Schedule

Remember. your school counselor must approve your SDS in order to move onto the next step! When you send your SDS and materials list, please let your counselor know if you wish to leave campus to take your

3

classes.

Step 5: Pick Up Your Books

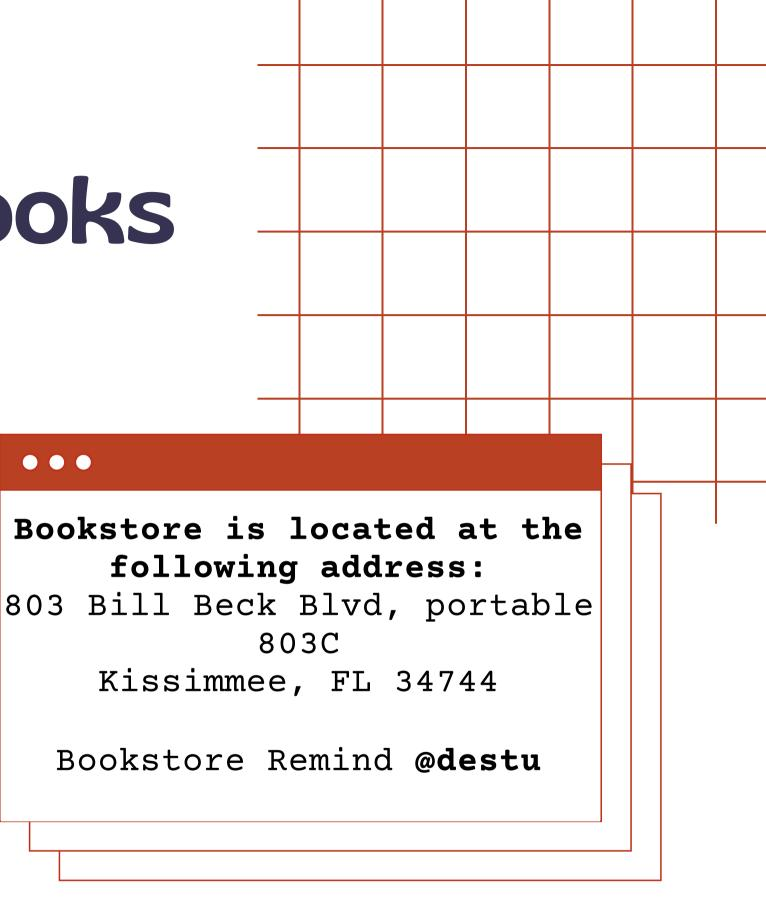
 $\bigcirc \bigcirc \bigcirc \bigcirc$

Once your schedule is approved by your counselor, you can go to the bookstore to pick up your books.

Please review the DE Bookstore Information Here for

bookstore hours and pickup instructions.

It is very important to pick up your books or online codes when the bookstore is open as they are only open for a few weeks.







Your high school 504 or an IEP will **not** automatically transfer over to Valencia Dual Enrollment; therefore, it is the responsibility of the dual enrollment student to meet with the Office of Students with Disabilities (OSD) to request accommodations in advance. Please view the OSD website for guidelines, and the location of OSD for each campus.

For Students with IEP/504



<u>Click Here for the</u> <u>Valencia College DE</u> <u>Office of Students</u> <u>with Disabilities</u> <u>webpage.</u>





IMPORTANT

After the first week of school, please speak with your school counselor before dropping a course.

Withdrawing from one course will result in a "W" on your college transcript. This may affect financial aid in the future. If you drop from a second course, you will be withdrawn from the dual enrollment program at the end of the semester, and you will not be allowed to take any dual enrollment classes in the future. $\bigcirc \bigcirc \bigcirc$

FAQ: What are the consequences of dropping a course?





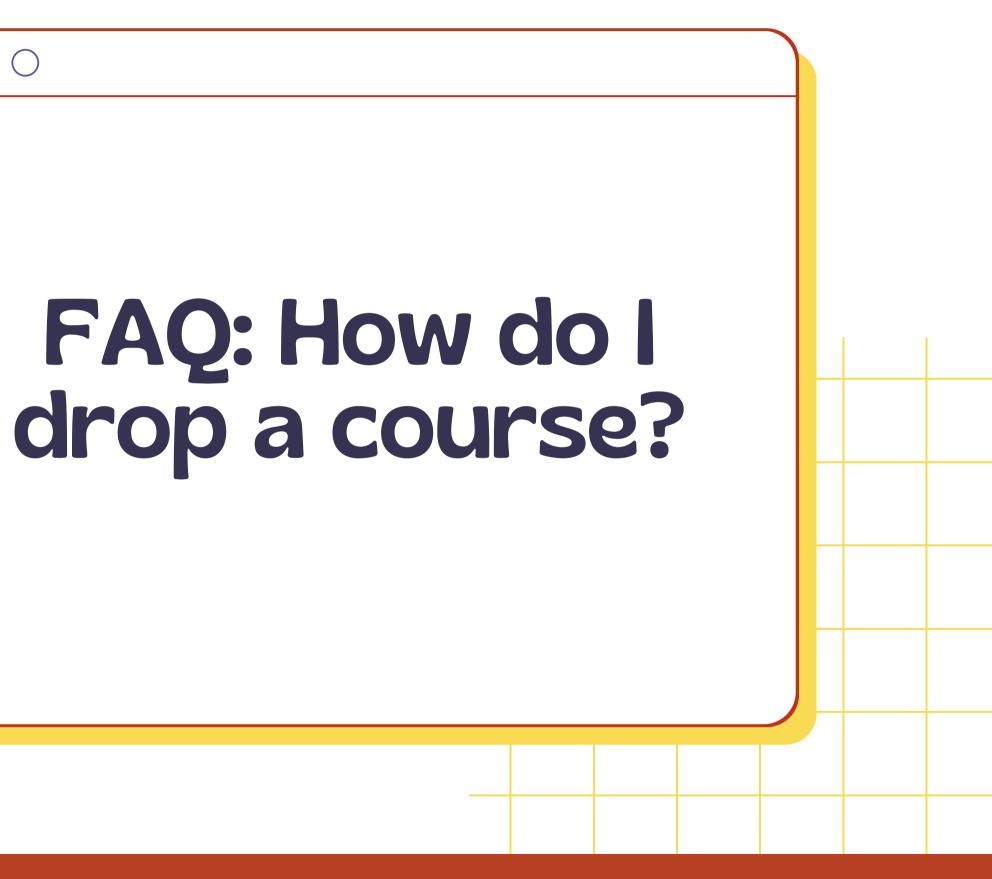


- Click on the Courses tab. 1
- 2. Click on Registration.
- 3. Click on Register for Courses.
- Click on Step 3: 4. Add/Withdraw.
- 5. Click on the dropdown arrow and choose drop via web.
- 6. Click on Submit Changes.

<u>View the step-by-step with</u>

pictures here

\frown	\bigcirc	\bigcirc
\bigcirc	\bigcirc	\bigcirc







Yes. To apply for the Seneff Honors College at Valencia College, log onto Atlas and click the "Students" tab. In the middle, "Student Forms" section, click on "Applications". You also need a teacher recommendation letter and write a 500-word essay.

 $\bigcirc \bigcirc \bigcirc \bigcirc$

FAQ: Can I take Honors Classes at Valencia College? 12:01 PM

Please meet with your Valencia Dual Enrollment advisor to go over how your AP classes may cover some of your AA requirements. After you meet with them and you would like to send your AP scores to Valencia, you can do so through your CollegeBoard account.

 $\bigcirc \bigcirc \bigcirc \bigcirc$

FAQ: How many college credits have learned through my AP classes? 12:01 PM **À**

Student ID cards can be obtained in the Security office on any Campus once you have registered and paid for your classes. The first student ID card is free. Replacement fee is \$5 at all campuses except DTC which has a \$15 fee. You will need your student ID card to access campus services such as the Library and Testing Center. Student IDs can be used for library access, testing purposes and discounts in the community.

To get a parking permit, <u>please click</u> <u>on the link here for instructions</u>. $\bigcirc \bigcirc \bigcirc \bigcirc$

FAQ: How do I get my student ID and my parking permit?







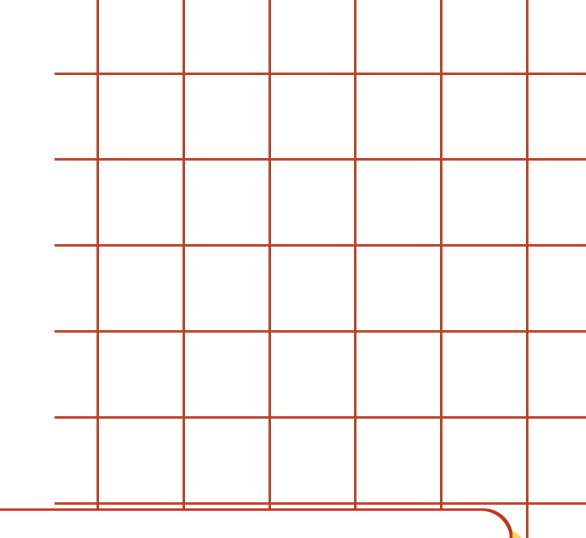
The Dual Enrollment Advising Team helps serve students by making course recommendations, discussing graduation requirements, and answering DE questions.

It is recommended that students meet with their high school counselors to discuss unmet high school requirements before meeting with a DE advisor.

You can email the dual enrollment office at

dualenrollment@valenciacollege.edu.

Be sure to include your full name and VID#.



Dual Enrollment Advisors

 $\bigcirc \bigcirc \bigcirc \bigcirc$







$\bigcirc \bigcirc \bigcirc$

Contact Us

Ms. Rikako Karaki

School Counselor for Creative Writing, Dance, Technical

Theater, Visual Arts

rikako.karaki@osceolaschools.net

Ms. Jenna Ostwald

School Counselor for Band, Drama, Orchestra, Vocal

robert.haynes@osceolaschools.net

 $\bigcirc \bigcirc \bigcirc \bigcirc$



3

 $\boldsymbol{\boldsymbol{\zeta}}$))